Scottish Demersal Landings Update

seafish

PROVISIONAL JAN – MAY 2019



2019: Scottish Whitefish Landings Profiles

Notes:

These charts illustrate landings of key whitefish species into Scotland by <u>all</u> UK and Norwegian vessels. Currently these graphs do not include landings by other foreign vessels into Scotland.

Average historical landings into Scotland for the last three years from all UK vessels is also shown (2016-18).

All landings data are supplied by Marine Scotland and updated monthly. Landings & price data are provisional at this time and should be interpreted as such and treated accordingly

As this is provisional data - adjustments will be made in future monthly updates.



UK Level - Catch Comparison

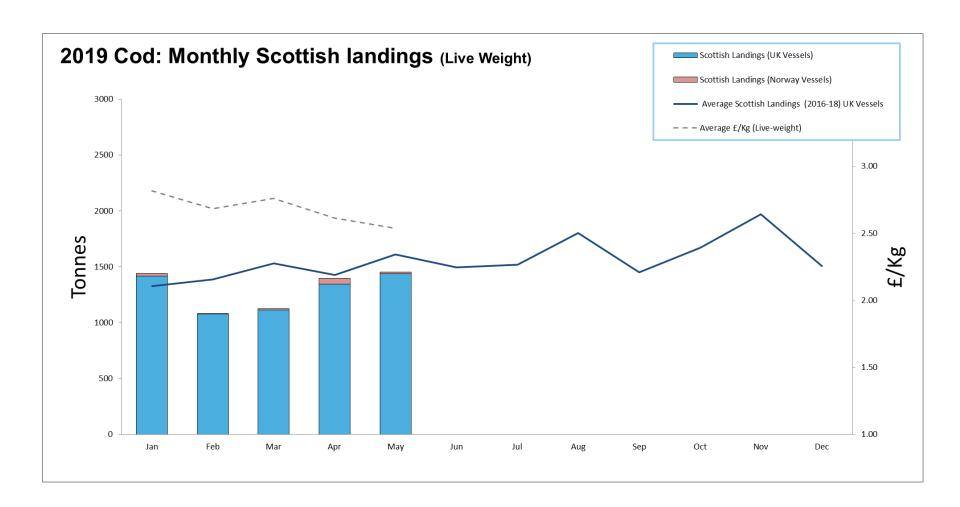


UK Catch & Quota Uptake -								
Year to date	2018 (As at 25.04.18)			2019 (As at 24.04.19)			2019/18 Catch	2019/18 Variance
	Total UK Landings to date (tonnes)	Total UK Quota (tonnes)	% Uptake Total UK Quota	Total UK Landings to date (tonnes)	Total UK Quota (tonnes)	% Uptake Total UK Quota	Variance (+/- tonnes)	on quota uptake (+/- %)
North Sea Cod								
Haddock (NS, WoS, Rockall)								
Saithe (NS/WoS)								
North Sea Whiting								

Data source: Weekly whitefish landings reports: 25th April 2018 & 24th April 2019. Marine Scotland.

Cod: - 2019 Landings To Date

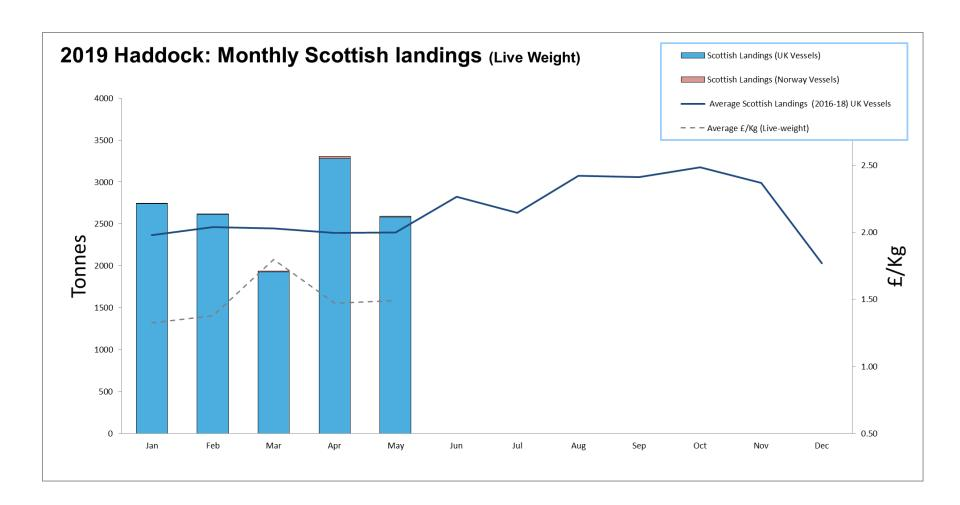






Haddock: - 2019 Landings To Date

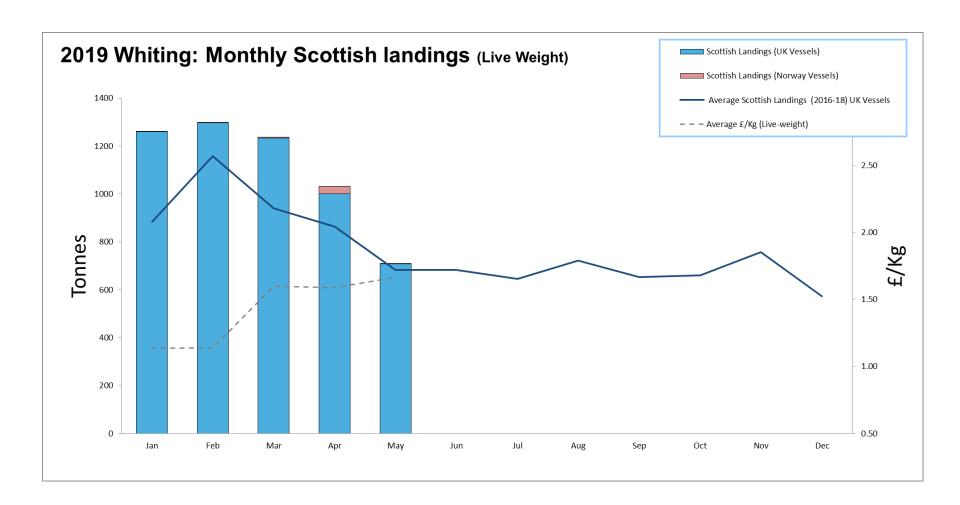






Whiting: - 2019 Landings To Date

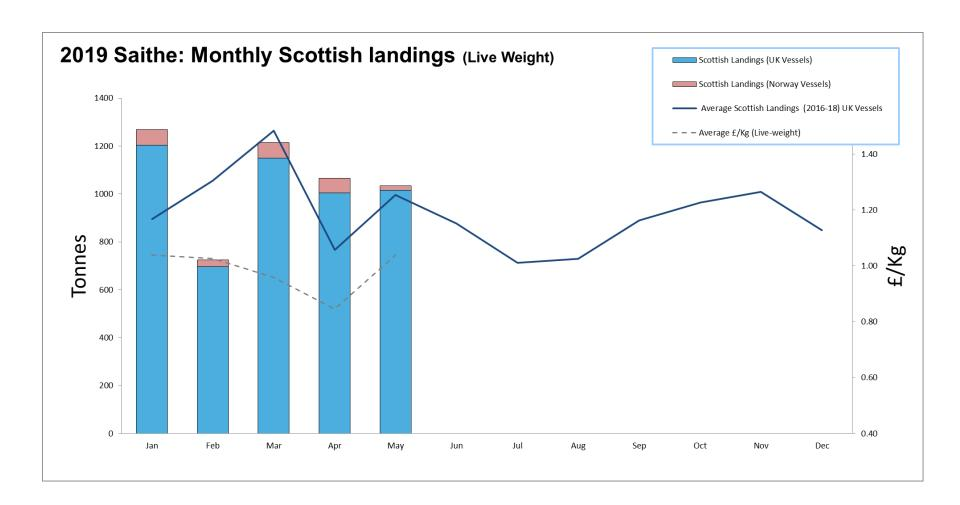






Saithe: - 2019 Landings To Date

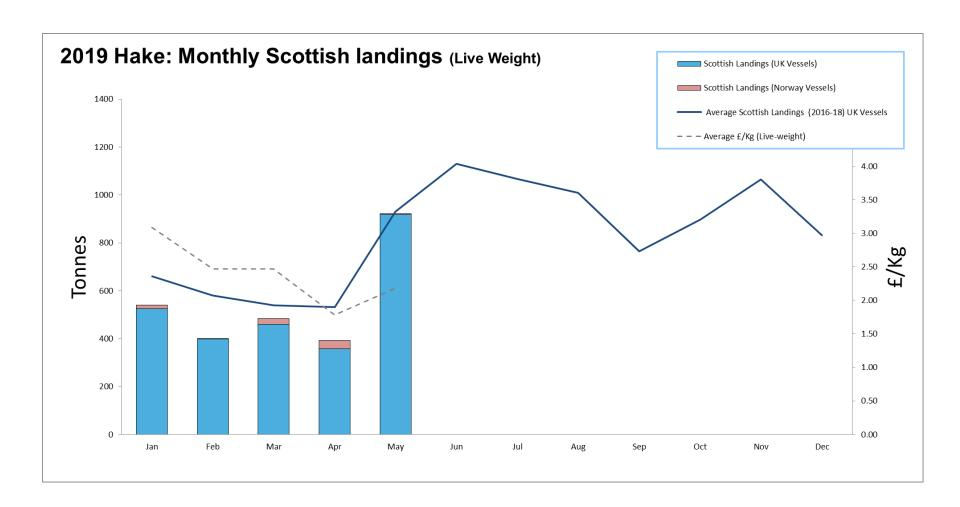






Hake: - 2019 Landings To Date

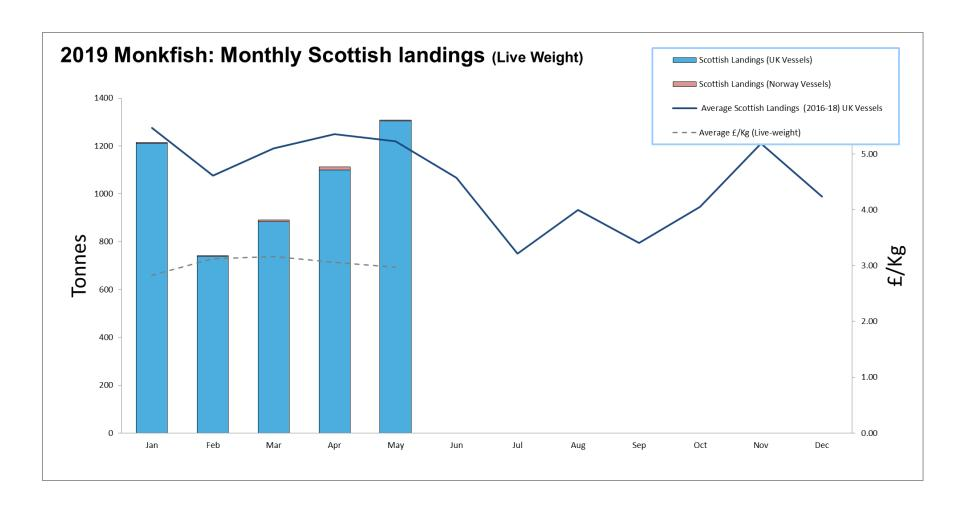






Monkfish: - 2019 Landings To Date

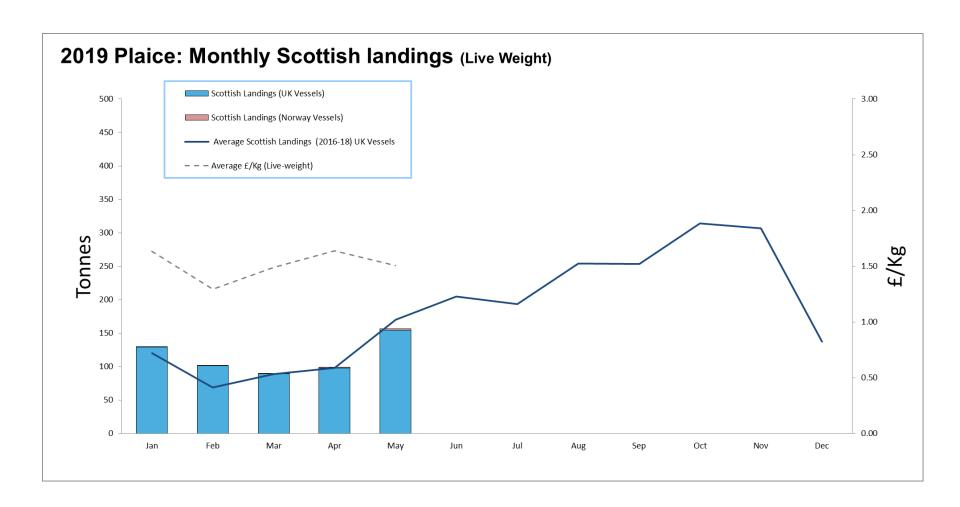






Plaice: - 2019 Landings To Date







Megrim: - 2019 Landings To Date



