Monthly Scottish Nephrops Landings

2022 Monthly Landings Summary: January - March



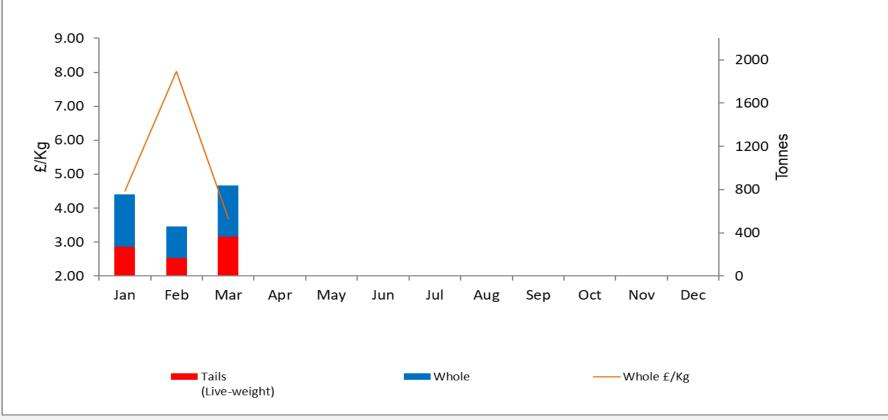
2022: Scottish Nephrops Landings Profiles

These charts illustrate landings of Nephrops by region in Scotland by all UK vessels

All landings data are supplied by Marine Scotland and updated monthly. Landings & price data **are provisional at this time** and should be interpreted as such and treated accordingly

As this is provisional data - adjustments may be made in future monthly updates.

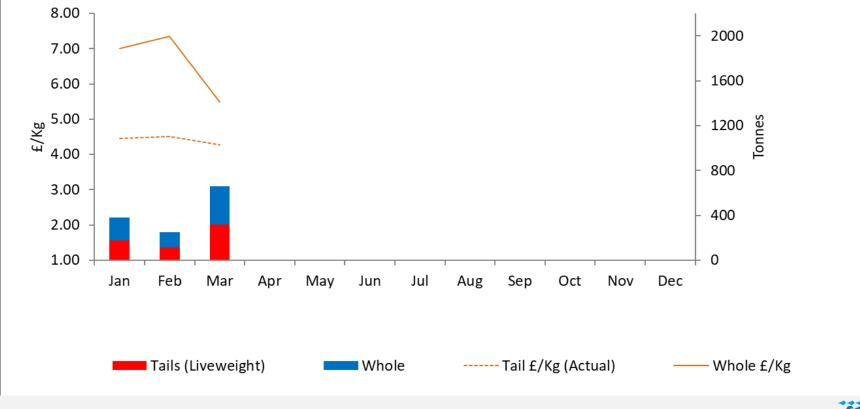


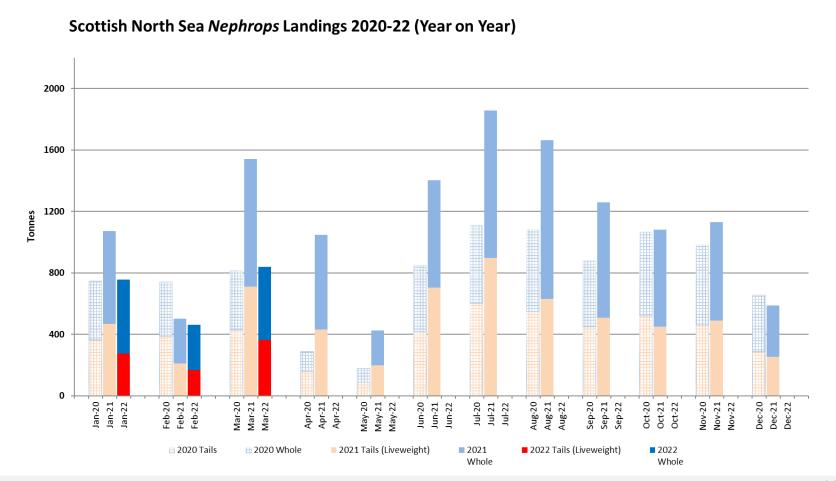


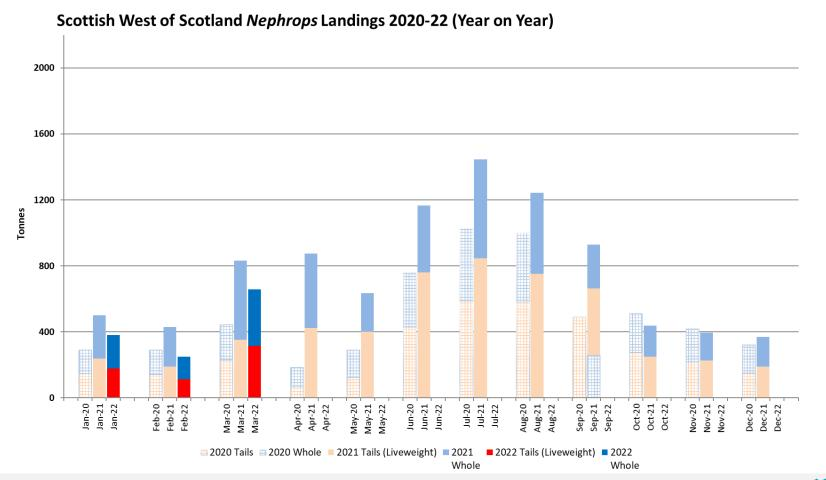
2022: Scottish North Sea Nephrops landings (tonnes) & whole & tail prices.

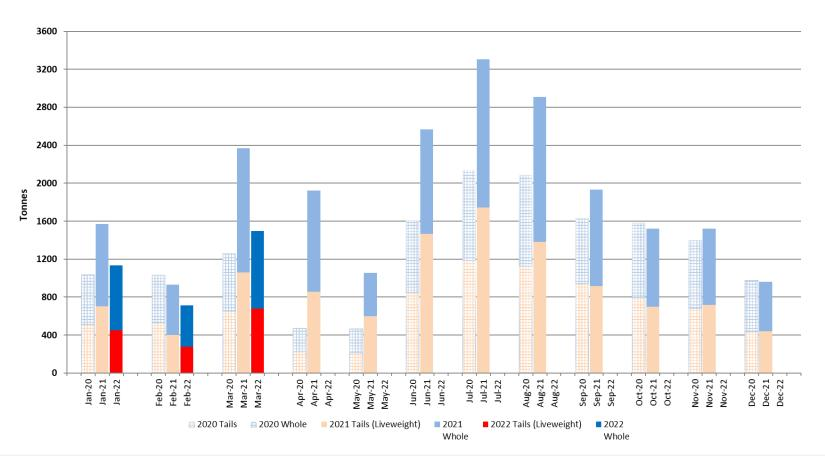


2022: Scottish West of Scotland Nephrops landings (tonnes) & whole/tail prices.









Total Scottish *Nephrops* Landings 2020-22 (Year on Year)

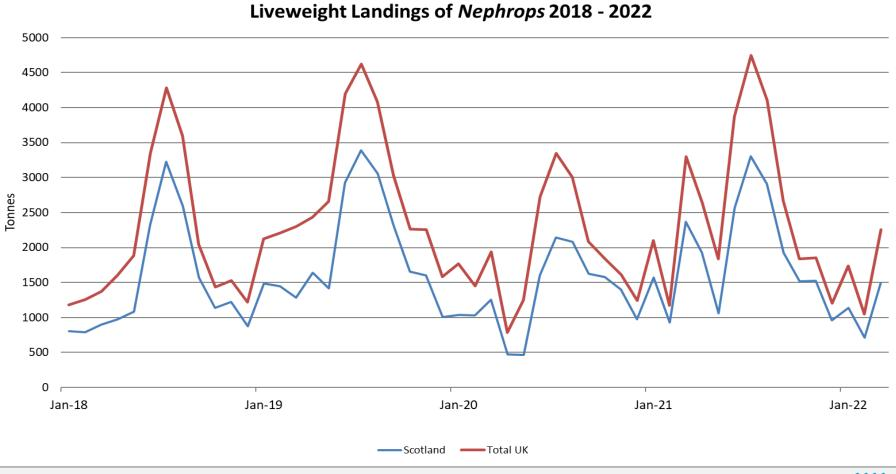
Total Nephrops Landings - Moving Annual Total (MAT) 40,000 35,000 30,000 25,000 **Young** 20,000 15,000 10,000 5,000 -Jan-20 Jan-21 Jan-22 Jan-18 Jan-19

—Scotland

-UK

MAT - Moving Annual Total: The total volume of landings over the previous 12 months





Jess Sparks Scottish Regional Manager

t + 44 (0) 1358 729609 m + 44 (0) 7876 035753 e jeremy.sparks@seafish.co.uk



Here to give the UK seafood sector the support it needs to thrive.