## Scottish Demersal Landings Update

seafish

**PROVISIONAL JAN – MAR 2019** 



## 2019: Scottish Whitefish Landings Profiles

#### Notes:

These charts illustrate landings of key whitefish species into Scotland by <u>all</u> UK and Norwegian vessels. Currently these graphs do not include landings by other foreign vessels into Scotland.

Average historical landings into Scotland for the last three years from all UK vessels is also shown (2016-18).

All landings data are supplied by Marine Scotland and updated monthly. Landings & price data are provisional at this time and should be interpreted as such and treated accordingly

As this is provisional data - adjustments will be made in future monthly updates.



# **UK Level - Catch Comparison**

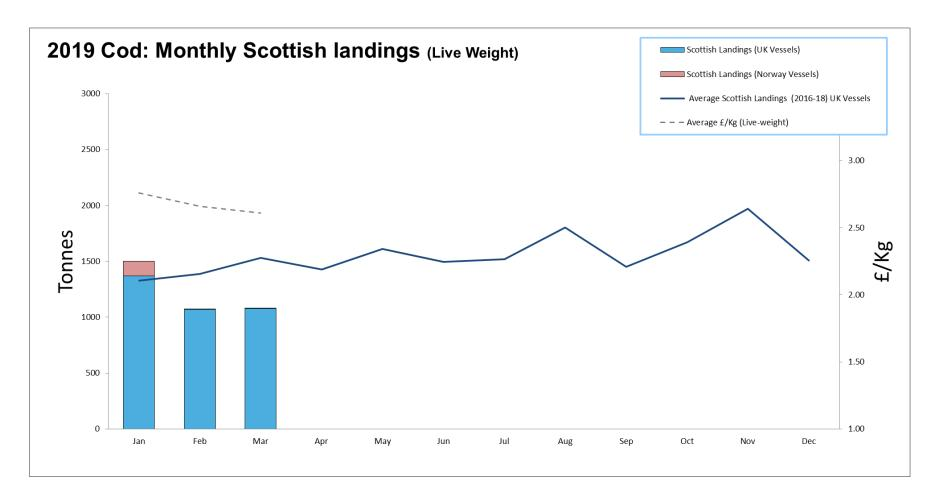


UK Catch & Quota Uptake -								
Year to date	<b>2018</b> (As at 25.04.18)			<b>2019</b> (As at 24.04.19)			2019/18 Catch	2019/18 Variance
	Total UK Landings to date (tonnes)	Total UK Quota (tonnes)	% Uptake Total UK Quota	Total UK Landings to date (tonnes)	Total UK Quota (tonnes)	% Uptake Total UK Quota	Variance (+/- tonnes)	on quota uptake (+/- %)
North Sea Cod	5,599	19,502	28.7	3,878	14,621	26.5	- 1,721	-2.2
Haddock (NS, WoS, Rockall)	8,653	39,074	22.1	8,713	35,032	24.9	+ 60	+2.8
Saithe (NS/WoS)	4,953	15,269	32.4	3,993	16,261	24.6	- 960	-7.8
North Sea Whiting	4,026	15,005	26.8	4,261	8,819	48.3	+ 235	+21.5

Data source: Weekly whitefish landings reports: **25**<sup>th</sup> **April 2018 & 24**<sup>th</sup> **April 2019.** Marine Scotland.

### Cod: - 2019 Landings To Date

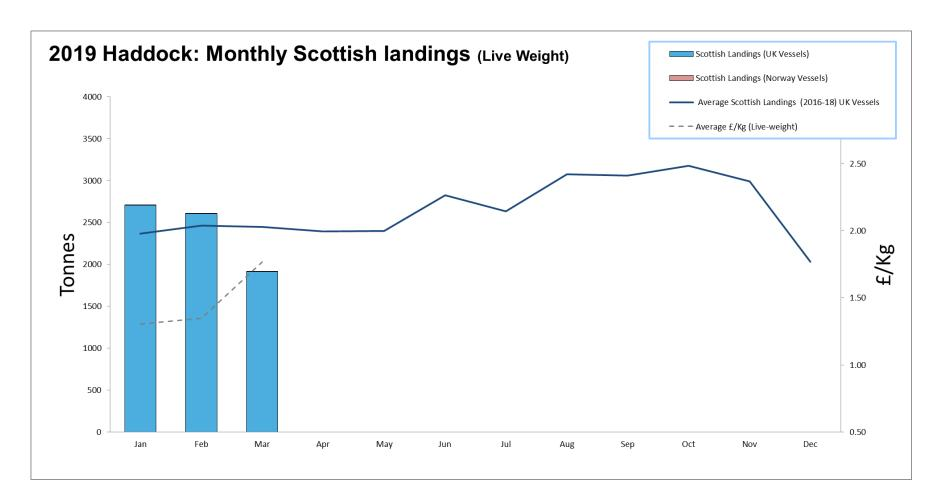






### Haddock: - 2019 Landings To Date

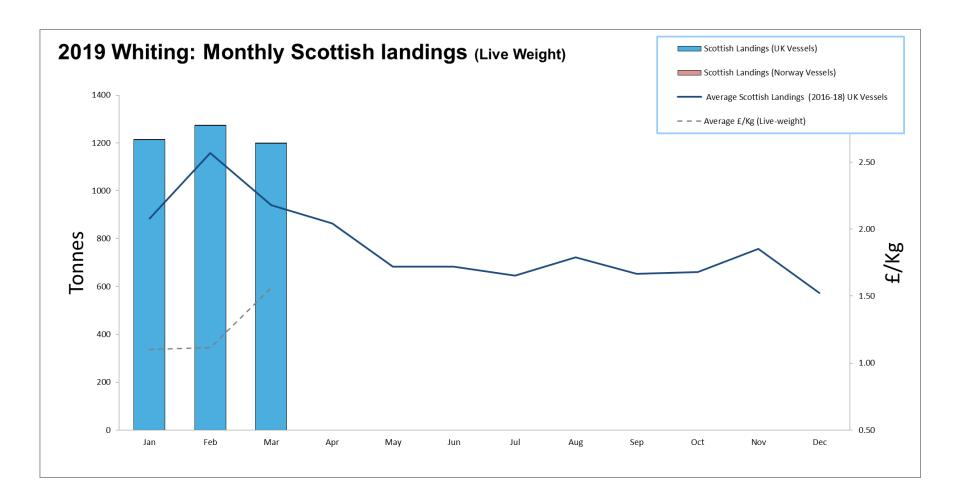






### Whiting: - 2019 Landings To Date

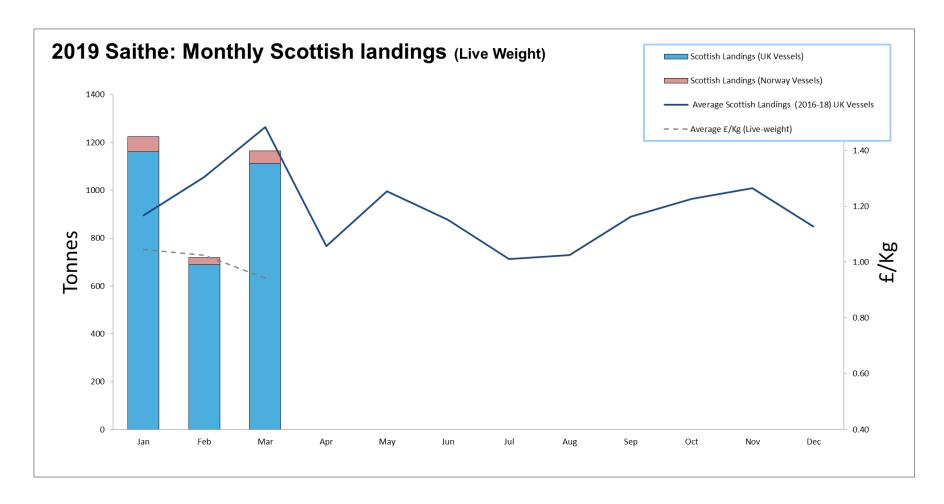






### Saithe: - 2019 Landings To Date

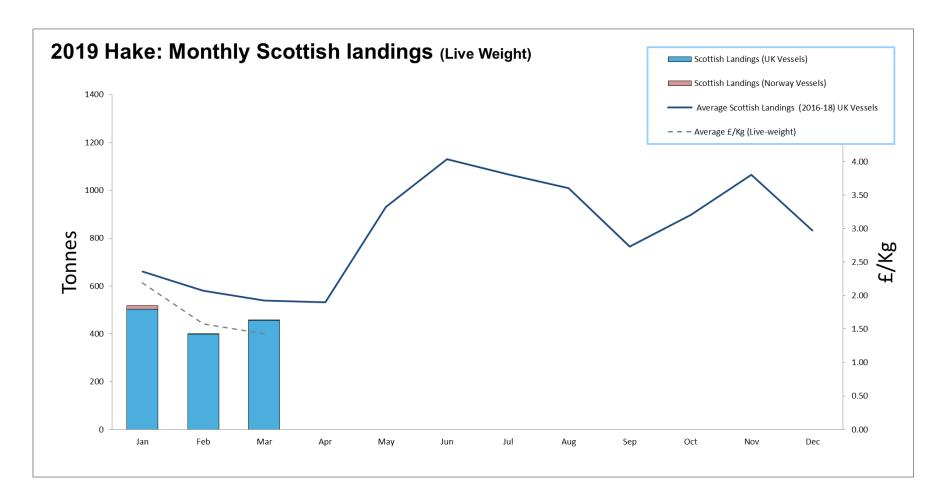






### Hake: - 2019 Landings To Date

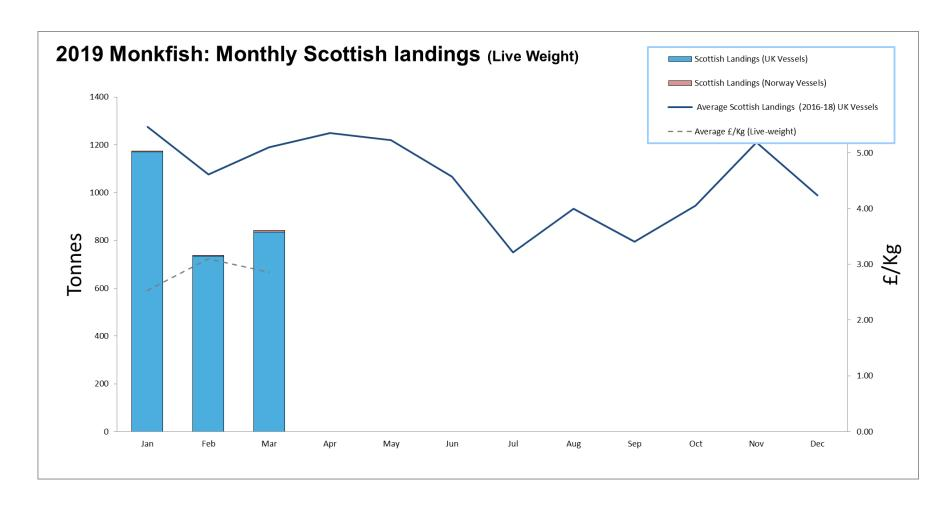






### Monkfish: - 2019 Landings To Date

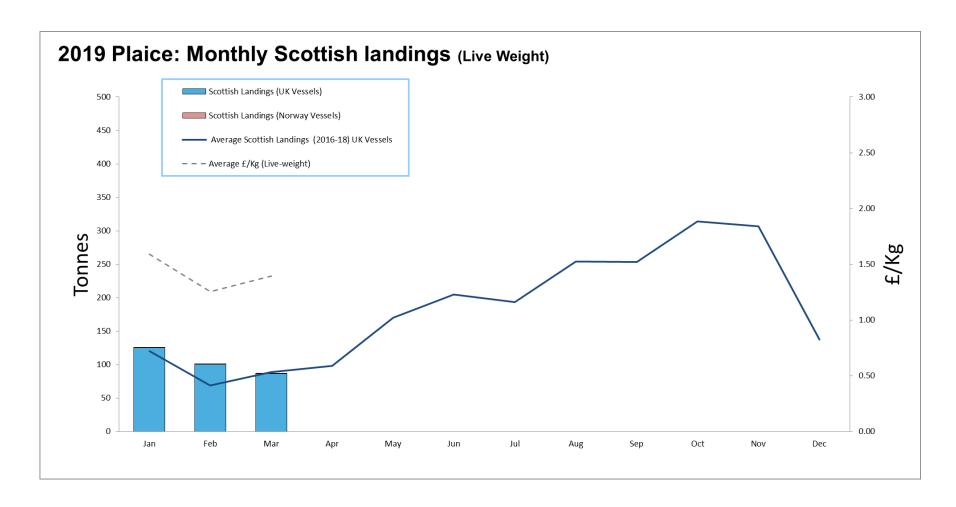






### Plaice: - 2019 Landings To Date







### Megrim: - 2019 Landings To Date



